LETTER-JOIN HOME LEARNING

Year 3: Pack 1

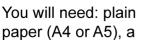
Handwriting activities for children and parents to use at home

CHILDREN AND PARENTS Log in at www.letterjoin.co.uk using the

Pupil log-in details			
Username:	Sw	vipec	ode:
	0	0	0
Password:	Ο	0	Ο
rassworu.	0	Ο	0

Graffiti wall

Make your part of a Graffiti wall for your classroom.



pencil, coloured pencils, crayons, felt tips, etc.

- Type 'graffiti' into the Search bar and select the Graffiti wall image activity.
- Fill your paper by writing your name in cursive writing in pencil.
- Add colour and patterns to your name.
- Decorate the background.
- · Bring back to school so we can put together a graffiti wall for our classroom.

Double letters

Practise double letters:

- Look at the Double letters: bb worksheet.
- Use Magic Words to help you practise the joins.
- Complete the worksheet neatly.
- · Repeat this with the double letters: cc worksheet.

For more practice:

- Type 'double letters' into the search bar.
- · Choose some letters to practise.
- Repeat the steps above and copy onto paper or into your book.

COOT

Numbers

Practise handwriting while improving maths spelling and vocabulary:

- Number operations.
- Number names and Roman numerals 1.



Odd and even numbers.

Fun with words

Practise neat handwriting with these fun worksheets:

· Palindromes (words that read the same forwards and backwards)



Word search

A fun way to practise those tricky spellings:

- Go to Fun > Word Search.
- · Search for the words.
- Write the words out neatly.
- Have a go at using them in a sentence.

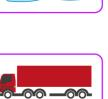
DIY Dictation

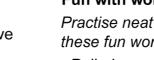
Choose a family member to help you:

- Read the example sentences together.
- · Each make up your own sentences using each of the verbs.
- · Check that your partner can spell each of the verbs correctly.



www.letterjoin.co.uk







Double letters: bb								
	writing t words a				380			
b b	b.	b	bb	bb	bb	bb	bb	bb
hobby	bubb	le	chuł	oby	scrił	oble	ribb	ions
pebble	ddola	er	bobl	ble	robt	pery	.gob	ble

Robbie the rabbit nibbled some cabbage.

Mr Hobbs grabbed the stubborn robber.

Make up some more sentences containing bb words:



Double letters: cc **Practise writing the double letters** in these words and sentences: 22 22 23 2 2 2 cc L accident succeed accuse account soccer accurate accent accept occupation occasion Rebecca the raccoon occasionally gets hiccups.

Rocco accepted the succulent broccoli.


Make up some more sentences containing cc words:



Number operations

There are lots of different ways to describe the four maths actions.

Copy these in your best handwriting:



	•	
multiply	 divide	
times	 share equally	
lots of	 quotient of	
groups of	 remainder	
product of	 each	
by	 split	



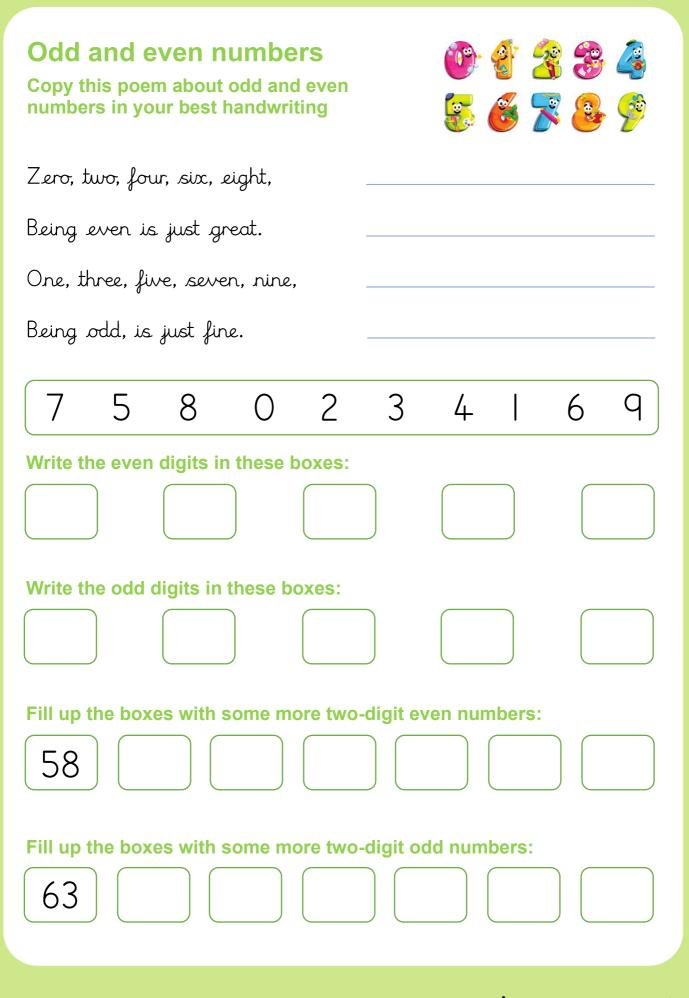
Number names and Roman numerals 1

Practise writing these numbers, number names and Roman numerals in your best handwriting.



	 one	 Ι	
2	 two	 II	
3	 three	 III	
4	 four	 IV	
5	 five	 \vee	
6	 six	 VI	
7	 seven	 VII	
8	 eight	 VIII	
q	 nine	 IX	
10	 ten	 Х	
	 eleven	 XI	
12	 twelve	 XII	
13	 thirteen	 XIII	
4	 fourteen	 XIV	
15	 fifteen	 XV	
16	 sixteen	 XVI	
17	 seventeen	 XVII	
18	 eighteen	 XVIII	
19	 nineteen	 XIX	





Letter-join

Palindrome same both Copy thes	romes: 1 es are words or forwards and b e palindromes t to make you	sentences tha backwards. 5 in your best	handwriting			
noon	wow	dad	mum	nan	pop	
	e palindrome on, no melo		-	a cat I sai	w?	
Never odd or even.			Sir, I'm Iris.			
Pull up, if I pull up.			I moan, Naomi.			
Leon sees Noel.			Don't nod			
Challenge	: make up you	r own palindr	omes.			



Tongue twisters 1 A tongue twister is a phrase or sentence that hard to say fast! Copy these tongue twisters in your best handwriting and try not to make your write	
Six sharp, smart sharks.	She sees cheese.
Red lorry, yellow lorry.	Blake's bike brake broke.
Mixed biscuits, mixed biscuits.	Three free throws.
Crisp crusts crackle crunchily.	Quick cooks cook cakes.
Now try these longer ones: Fred fed Ted bread and Ted fed Fred	bread.
Six stinky socks sit soaking in a sink	

Now practise saying them quickly!



DIY Dictation worksheet 1

Regular verbs: i

Working in pairs, both write three sentences in your best handwriting for each verb using a different form of the verb for each sentence.



Example: Tim the		yed the pa	rty.	
Ollie th	e ogre enj	oys knitting] .	
Princess	. Belle is <i>s</i>	enjoying he	r boxing lesson.	
paint	painted	paints	painting	
laugh	laughed	laughs	laughing	

Now dictate each sentence to your partner and say the verb for them to write down. Check that the spellings are correct.

Type 'DIY dictation' into the Search bar to find more of these worksheets.

